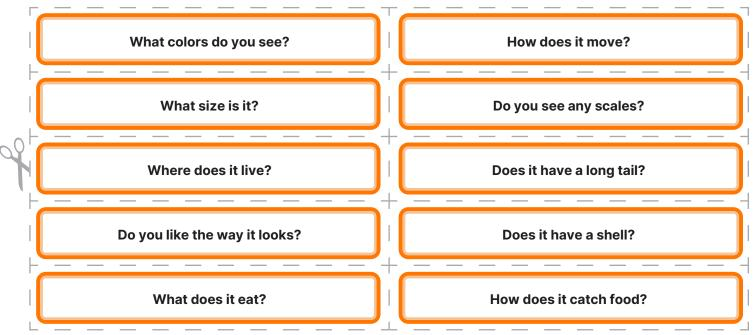
Britannica EDUCATION

# **Reptile Discussion Cards**


**Instructions:** Distribute the appropriate set of student Reptile Discussion Cards, including the Observation Cards, Picture Cards, and Facts Cards, to each group. Invite students to work together to identify as many traits for their assigned reptile as they can.

#### **Turtle Observation Cards**

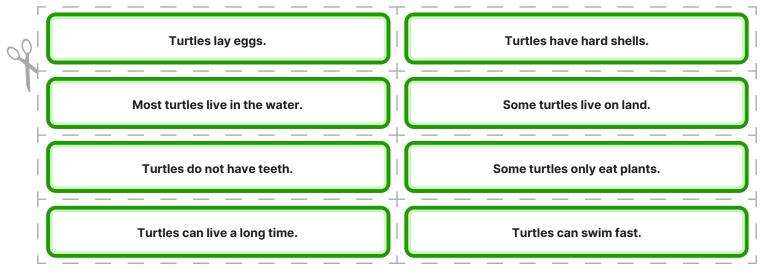


## **Turtle Picture Cards**

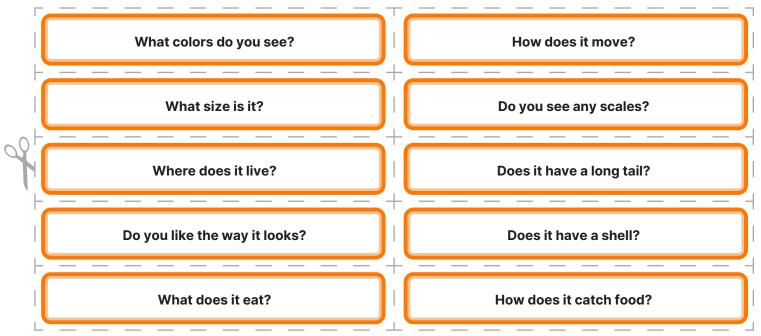




# **Turtle Facts Cards**




## **Lizard Observation Cards**



## **Lizard Picture Cards**



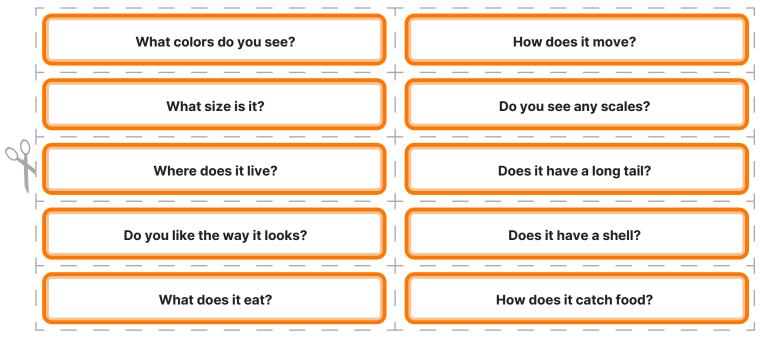
© Encyclopædia Britannica, Inc. All rights reserved.



# **Lizard Facts Cards**



#### **Snake Observation Cards**



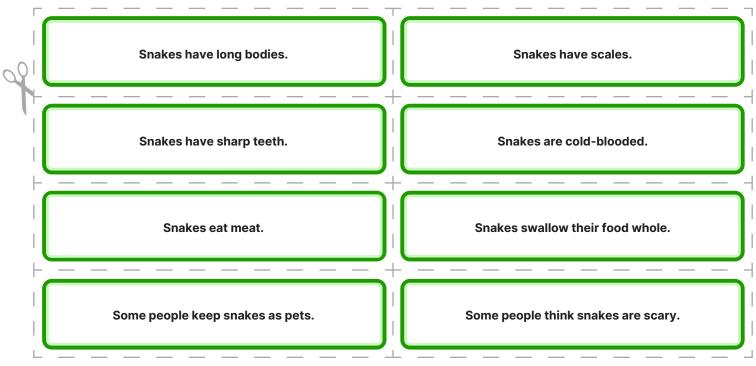
#### **Snake Picture Cards**



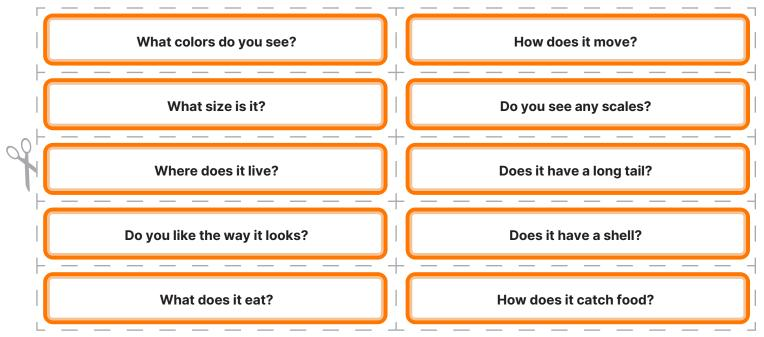
© Encyclopædia Britannica, Inc. All rights reserved.



## **Snake Facts Cards**



#### **Crocodile Observation Cards**



#### **Crocodile Picture Cards**



© Encyclopædia Britannica, Inc. All rights reserved.



## **Crocodile Facts Cards**

